Zero Waste Live!

13 April 2021 - 02.00 p.m. CEST



CREATING EFFECTIVE SYSTEMS FOR REUSE



Tobias Bielenstein

Director Public Affairs, Sustainability & Communications of the Cooperative of the German Mineral Water Companies (GDB)



Germany's Refillable Bottle Systems

Zero Waste Live! Webinar

April 13th 2021



GDB: facts and figures





- ▶ Trading and service company of German mineral water bottlers,
- Cooperative (non-profit business)
- ▶ Headquarters: Bonn, Germany
- ▶ Founded: 1937
- Members/Customers: 162
 (nearly all German mineral water bottlers)
- turn over 2019/20: about 160 m. €
- ▶ Staff (group): 50

Refillable Working Group: facts and figures







- ▶ Managing the Refillable Logo and working as a think tank & information point about refillables serving companies, start-ups, authorities and science
- ▶ Joint Organization of 8 Associations of Beverage Industry, Retail and environmental NGOs
- ▶ > 200 Companies with more than 600 brands
- ▶ Founded 2005

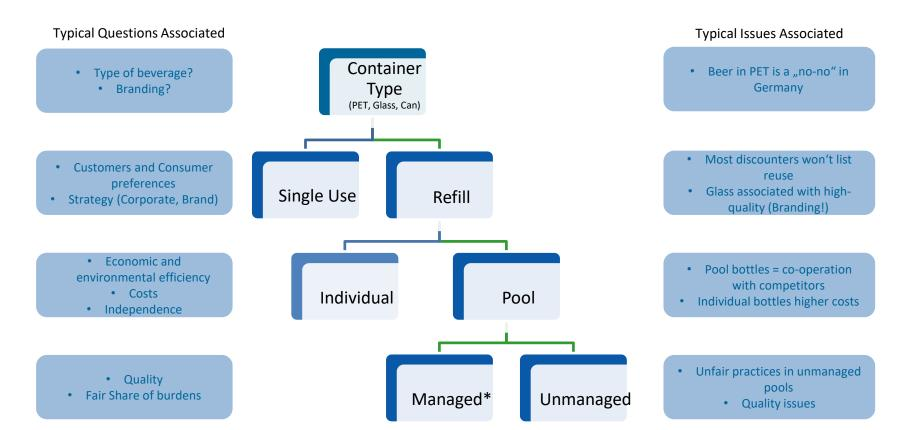
Characteristics of the German Beverage Market



- ▶ Many Regional/Local producers: 1,350 breweries, 180 mineral water bottlers, 400+ softdrink & fruit juice producers
- ▶ Beverages are sold in crates
- ▶ A rich, diverse and specialized retail structure for beverages: 3,500 gross retailers, 12,000+ specialized beverage retailers
- ▶ This sums up to 150.000 green jobs

Taxonomy of (German) Beverage Containers





GDB Pool Reuse Systems



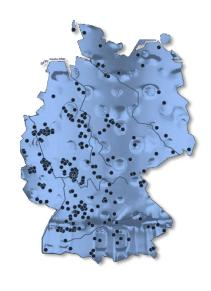
GDBs reuse bottle system is a

Managed Pool System

It is referred as **the** pool system for beverage containers in Germany



GDB Glass- and PET-Reuse-Pools & PET Circular System



Market Share:

Beverage Container Mineral Water Market

> 40 %

GDB Share Reuse:

GDB Glass- & PET-Reuse in Mineral Water Market

> 70 %

Bottles Filles in 2020:

All GDB Systems

~ 6,8 billion

> 1 billion

Number of Reuse Bottles:

Glass- und PET-Reuse of GDB

Deposit Value:
Glas- und PET-Mehrwegpools der GDB

> 300 million €

Source: GDB, 2021



Purpose of Pool Management



- ▶ legal framework for all bottlers
- balanced input and ejects
- responsibility of all bottlers
- ▶ fair sharing of benefits and duties
- ▶ clearing activities
- market analyses
- → Resulting in a well working system since more than 50 years





Glass & PET

Refillables

from 0,5 – 1,5 L



Beer & CSD Unmanaged Reuse Bottles



In the German beer market and parts of the CSD market dominance of

unmanaged reuse bottles & crates

Beer & CSD Reuse Bottles





- ▶ Bottles used by brewers, CSD-producers, fruit-juice-makers etc.
- ▶ Estimates range between 1.5 2 billion bottles, 150-200 million crates in the market
- Growing issues with lost bottles, poor quality and unfair share of burden
- ▶ 2020: New initiative to set up a management system for this part of the market



The German Refillable System: A decentralized structure – the "Invisible Hand" at work

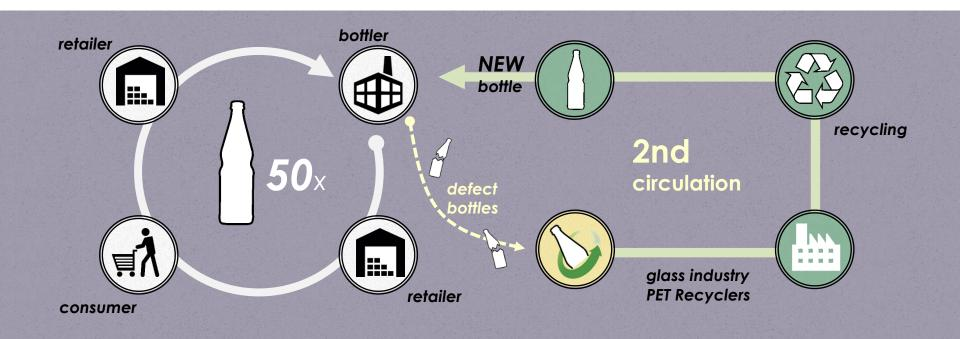


Graphic based on: https://www.volle-pulle-umweltschutz.de

A combination of self interest, experience, and established traditional structures




The Double Circuit of Refillables





Market Share Refillables (Official Federal data of 2018)



Deposits



	Deposit	Remarks
Single Use (Mandatory)	€ 0,25	Based on German Packaging Law
Reuse	€ 0,08 – 0,15 Sometimes € 0,25 and more	No legal requirements "Commercial Custom"
Crates	Usually € 1,50 Other deposits in the market	No legal requirements "Commercial Custom"





Simplicity*

Current Tasks & Challenges



▶ Stop loss of market share in PET-Reuse

▶ Raise rPET share (especially with clear PET-resue bottles)

▶ Become Carbon Neutral by 2030: a 10 Year project

▶ Erase flaws in the current German packaging law



A New Trend: Reuse beyond beverages







Thank you!